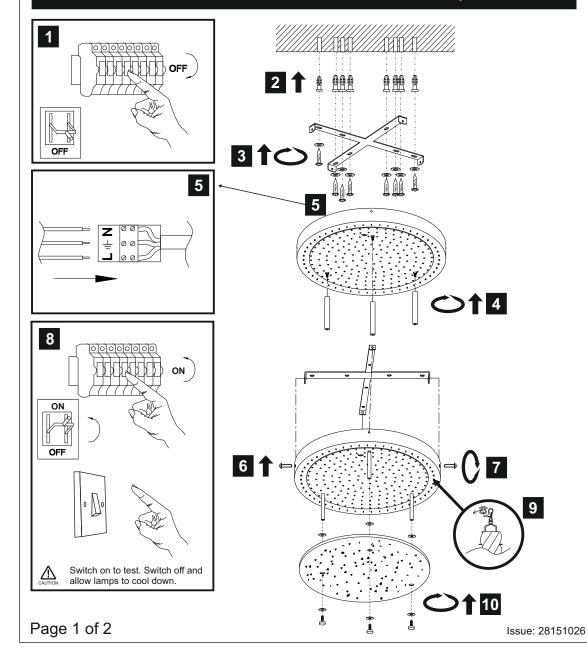
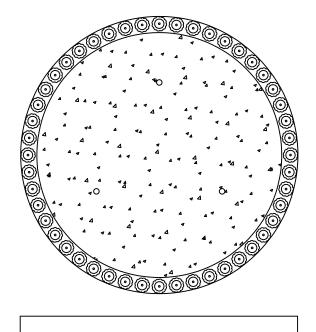
INSTALLATION INSTRUCTIONS

(ILLUSTRATIONS ARE FOR GUIDANCE PURPOSES ONLY.
ACTUAL PRODUCT MAY DIFFER FROM THE IMAGES SHOWN)



- (1) Prior to installation carefully unpack and check all the components and accessories are as per details enclosed.
- (2) These instructions should be used in conjunction with the installation guidelines included.





Voltage: 100 ~ 230V - 50/60Hz Lampholder: LED Lamps: 90 x 0.2W Max







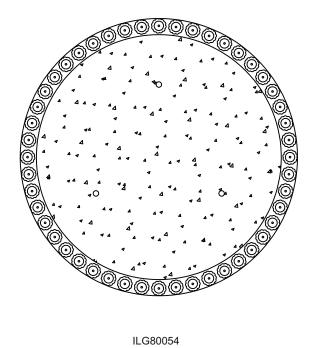


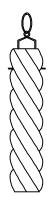


Aiden IL80054



LIST OF COMPONENTS





ILG80052/R

Accessories		
48 Pcs		
1 Pc		
	48 Pcs	

Installation Pack		
White Gloves	2 Pcs	
Installation Instructions	2 Pages	
Installation Guidelines	2 Pages	
Fixing Screw and Plugs	8 Sets	
Glass Fixing Rods	3 Pcs	
Plastic Spacer	6 Pcs	
Glass Fixing Screw	3 Pcs	

Contents Checked By

Aiden IL80054



Page 2 of 2 Issue: 28151026