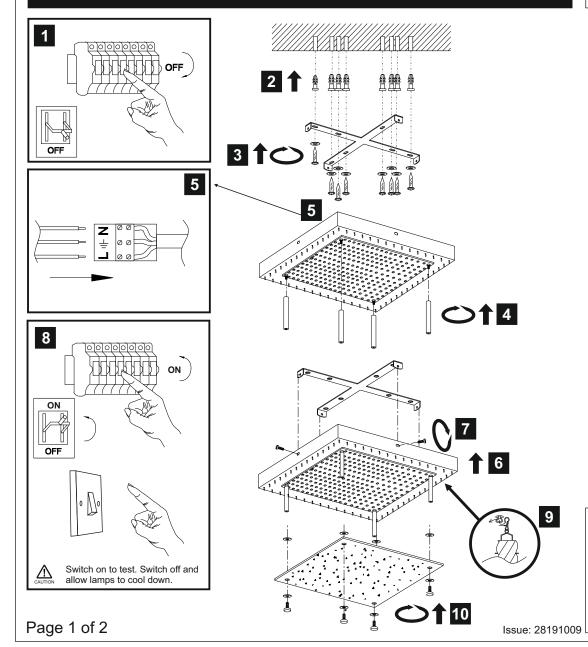

INSTALLATION INSTRUCTIONS

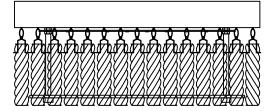
(ILLUSTRATIONS ARE FOR GUIDANCE PURPOSES ONLY. ACTUAL PRODUCT MAY DIFFER FROM THE IMAGES SHOWN)



- (1) Prior to installation carefully unpack and check all the components and accessories are as per details enclosed.
- (2) These instructions should be used in conjunction with the installation guidelines included.







Voltage: 100-250V 50/60Hz Lampholder: LED Lamps: 90 x 0.2W Max










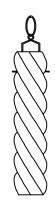


Aiden IL80052



LIST OF COMPONENTS





ILG80052/R

Accessories		
Twisted Glass Drop	56 Pcs	
Glass Dlffuser	1 Pc	

Installation Pack		
White Gloves	2 Pcs	
Installation Instructions	2 Pages	
Installation Guidelines	2 Pages	
Fixing Screw and Plugs	8 Sets	
Glass Fixing Rods	4 Pcs	
Plastic Spacer	8 Pcs	
Glass Fixing Screw	4 Pcs	

Contents Checked By

Aiden IL80052



Page 2 of 2 Issue: 28191009