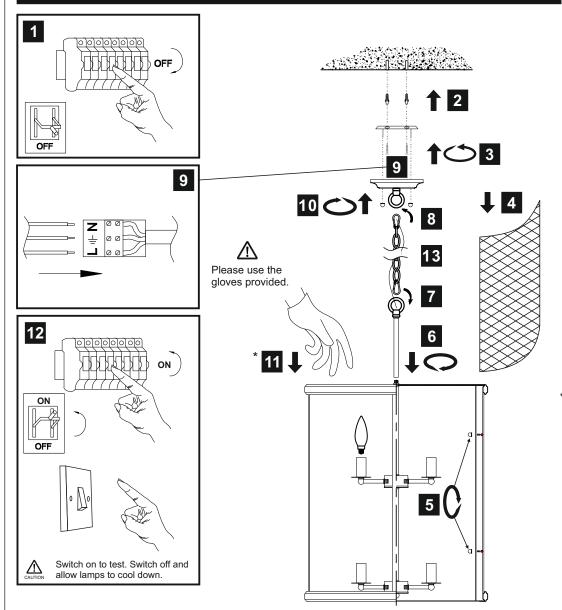
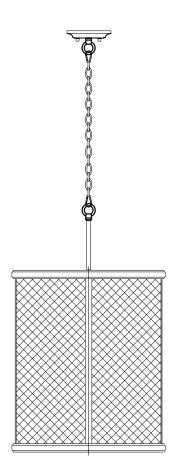
INSTALLATION INSTRUCTIONS

(ILLUSTRATIONS ARE FOR GUIDANCE PURPOSES ONLY.
ACTUAL PRODUCT MAY DIFFER FROM THE IMAGES SHOWN)

- (1) Prior to installation carefully unpack and check all the components and accessories are as per details enclosed.
- (2) These instructions should be used in conjunction with the installation guidelines included.



* Lamps may not be included. Please ensure maximum wattage is not exceeded.



Voltage: 230V - 50/60Hz Lampholder: E14/SES Lamps: 8 x 60W Max














Asia IL31678



Page 1 of 2

Issue: 46160127

LIST OF COMPONENTS



ILG31678

Accessories		
Glass Shade	4 Pcs	

Installation Pack			
White Gloves	2 Pcs		
Installation Instructions	2 Pages		
Installation Guidelines	2 Pages		
Fixing Screw and Plug	2 Sets		

Contents Checked By

Asia IL31678



Page 2 of 2 Issue: 46160127