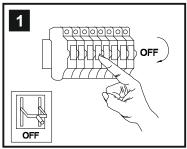
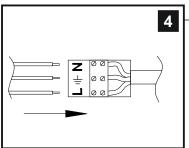
## **INSTALLATION INSTRUCTIONS**

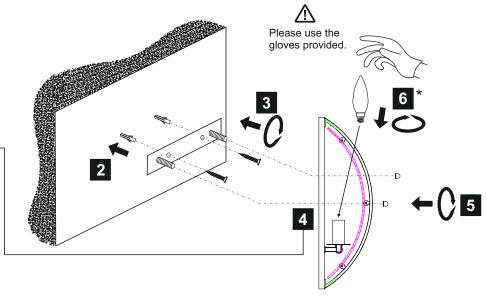
(ILLUSTRATIONS ARE FOR GUIDANCE PURPOSES ONLY.
ACTUAL PRODUCT MAY DIFFER FROM THE IMAGES SHOWN)

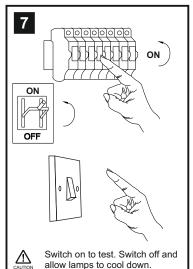
## **△ INSTALLATION NOTES**

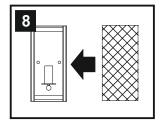
- (1) Prior to installation carefully unpack and check all the components and accessories are as per details enclosed.
- (2) These instructions should be used in conjunction with the installation guidelines included.

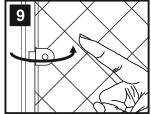













\* Lamps may not be included. Please ensure maximum wattage is not exceeded.



Voltage: 230V - 50/60Hz Lampholder: E14/SES Lamps: 1 x 60W Max














**Asia IL31675** 

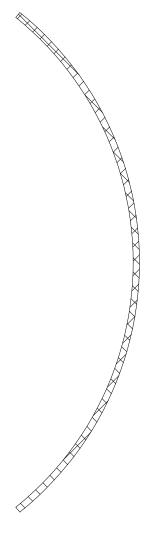


Page 1 of 2

Issue: 46160121

## LIST OF COMPONENTS





Accessories			
Glass Shade ILG31675	1 Pc		

Installation Pack			
White Gloves	2 Pcs		
Installation Instructions	2 Pages		
Installation Guidelines	2 Pages		
Fixing Screw & Plug	2 Sets		

**Contents Checked By** 

Asia IL31675



Page 2 of 2