







1000 W



IP54











3 years

manufacture's warranty steinel.de/ garantie3y

max. 12 m

1000 W max. (LED-ready)

2 - 2000 lux 10 sec - 15 min

Ideal 2 m

**Function description** 

Round the corner. Infrared wall sensor for indoors and out, 240° angle of coverage, reach up to 12 m, selectable time and twilight threshold, detection zone can be customised with shrouds.

#### **Technical specifications**

Dimensions (L x W x H)	100 x 60 x 90 mm
Manufacturer's Warranty	3 years
Settings via	Potentiometers
With remote control	No
Version	black
PU1, EAN	4007841602710
Туре	Motion detectors
Application, place	Indoors, Outdoors
Application, room	outdoors, front door, all round the building, terrace / balcony, courtyard & driveway
Colour	black
Colour, RAL	9005
Includes corner wall mount	Yes
Installation site	wall, corner
Installation	Surface wiring, Wall, corner
IP-rating	IP54
Protection class	II

LED lamps < 2 W	16 W
LED lamps > 2 W < 8 W	64 W
LED lamps > 8 W	64 W
Capacitive load in µF	132 μF
Sensor Technology	Passive infrared
Mounting height	1,80 – 4,00 m
Mounting height max.	4,00 m
Optimum mounting height	2 m
Detection angle	240 °
Angle of aperture	180 °
Sneak-by guard	Yes
Capability of masking out individual segments	Yes
Electronic scalability	No
Mechanical scalability	No
Reach, radial	$r = 5 \text{ m} (52 \text{ m}^2)$
Reach, tangential	r = 12 m (302 m <sup>2</sup> )
Switching zones	276 switching zones



### **Technical specifications**

Ambient temperature	-20 – 50 °C	
Material	Plastic	
Mains power supply	230 – 240 V / 50 Hz	
Switching output 1, resistive	1000 W	
Switching output 1, number of LEDs / fluorescent lamps	6 pcs.	
Fluorescent lamps, electronic ballast1000 W		
Fluorescent lamps, uncorrected	500 VA	
Fluorescent lamps, series-corrected 500 VA		
Fluorescent lamps, parallel-corrected	5000 VA	
Switching output 1, low-voltage halogen lamps	1000 VA	

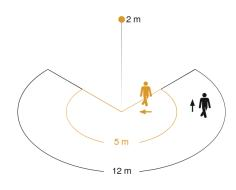
Twilight setting	2 – 2000 lx
Time setting	10 s – 15 Min.
Basic light level function	No
Main light adjustable	No
Twilight setting TEACH	No
Constant-lighting control	No
Interconnection	Yes
Type of interconnection	Master/master
Interconnection via	Cable

#### Accessories

EAN 4007841 630119 Corner wall mount 01



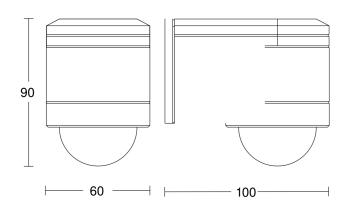
#### **Detection Zone**



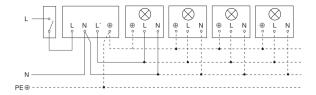
Mögliche Montagehöhe: 1,80 m – 4,00 m

Orange: radial Schwarz: tangential

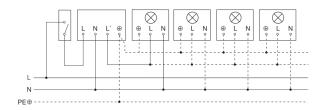
#### **Dimension Drawing**



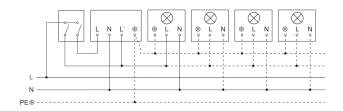
### Light without neutral conductor



#### Light with neutral conductor



# Connection using two-circuit switch for manual and automatic operation



# Circuit diagram Connection via a changeover switch for continuous and automatic operation

