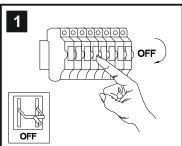
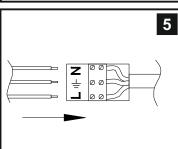
## **INSTALLATION INSTRUCTIONS**

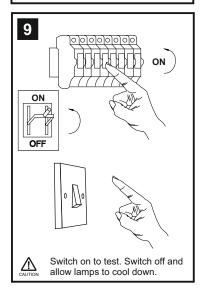
(ILLUSTRATIONS ARE FOR GUIDANCE PURPOSES ONLY. ACTUAL PRODUCT MAY DIFFER FROM THE IMAGES SHOWN)

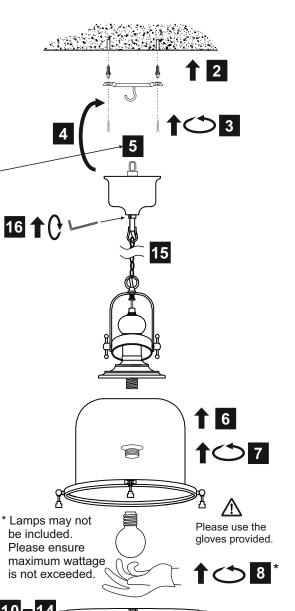


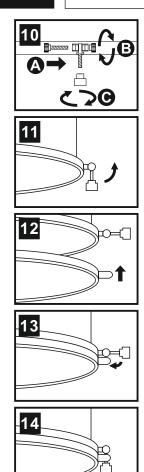
- (1) Prior to installation carefully unpack and check all the components and accessories are as per details enclosed.
- (2) These instructions should be used in conjunction with the installation guidelines included.

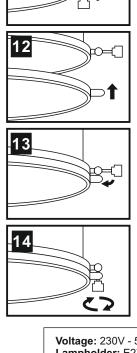















Voltage: 230V - 50/60Hz Lampholder: E27/ES Lamps: 1 x 60W Max









Issue: 56160120

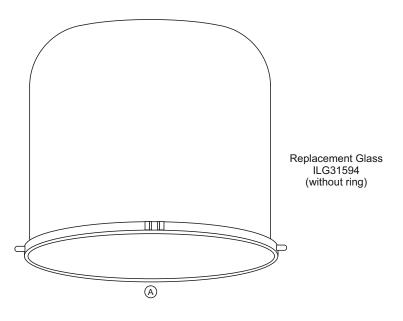


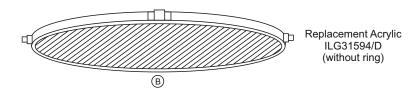


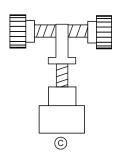




## LIST OF COMPONENTS







Accessories			
Glass Shade & Ring A	1 Pc		
Acrylic Diffuser & Ring B	1 Pc		
Shade Fixing Component C	3 Pcs		

Installation Pack			
White Gloves	2 Pcs		
Installation Instructions	2 Pages		
Installation Guidelines	2 Pages		
Fixing Screw & Plug	2 Sets		
Allen Key	1 Pc		

Contents Checked By

Riley IL31594



Page 2 of 2 Issue: 56160120