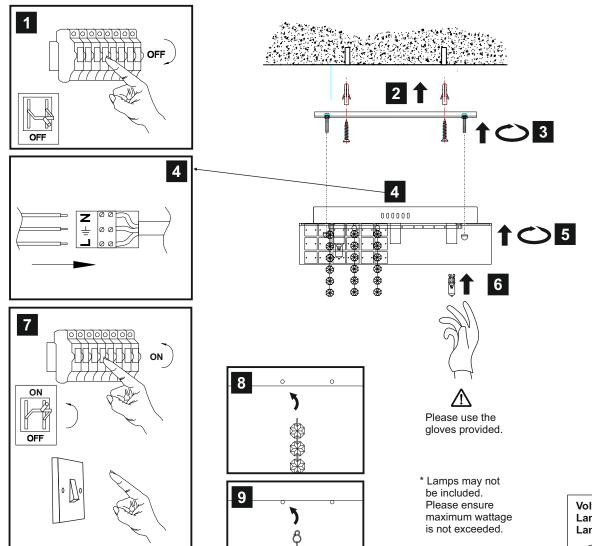
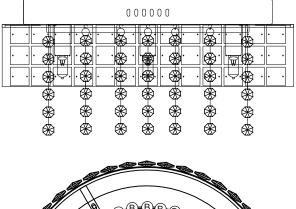
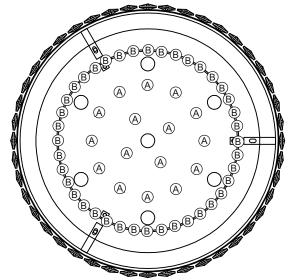
INSTALLATION INSTRUCTIONS

ACTUAL PRODUCT MAY DIFFER FROM THE IMAGES SHOWN)

- (1) Prior to installation carefully unpack and check all the components and accessories are as per details enclosed.
- (2) These instructions should be used in conjunction with the installation guidelines included.







Voltage: 220-240V 50/60Hz Lampholder: G9 Lamps: 7 x 33W Max















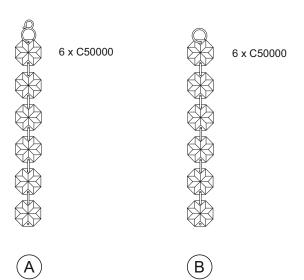
Edison IL31151

Page 1 of 2

Switch on to test. Switch off and allow lamps to cool down.

Issue: 118190916

LIST OF COMPONENTS



Crystal Accessories		
Crystal Strand A	16 Pcs	
Crystal Strand B	40 Pcs	

Installation Pack		
White Gloves	2 Pcs	
Installation Instructions	2 Pages	
Installation Guidelines	2 Pages	
Fixing Screw and Plug	2 Sets	

Contents Checked By

Edison IL31151



Page 2 of 2